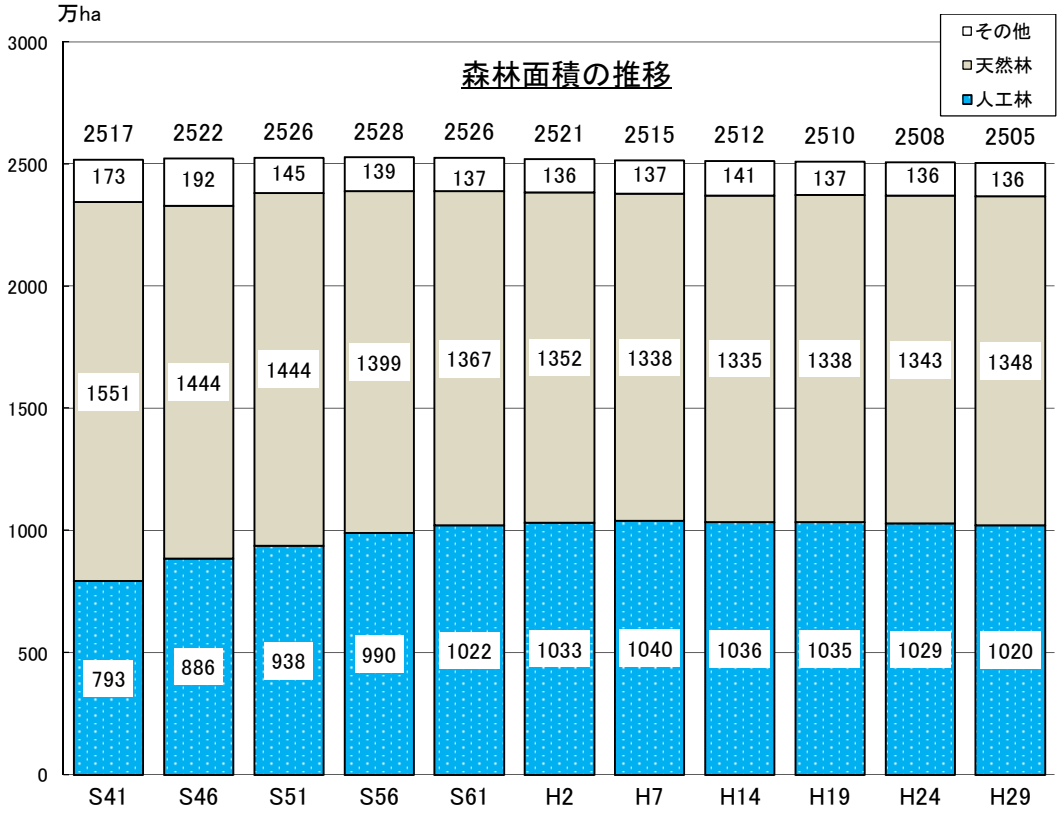
万ha
森林面積の推移
その他
天然林
人工林
3000
2500
2000
1500
1000
500
0
2517 2522 2526 2528 2526 2521 2515 2512 2510 2508 2505
173 192 145 139 137 136 137 141 137 136 136
1551 1444 1444 1399 1367 1352 1338 1335 1338 1343 1348
793 886 938 990 1022 1033 1040 1036 1035 1029 1020
S41 S46 S51 S56 S61 H2 H7 H14 H19 H24 H29

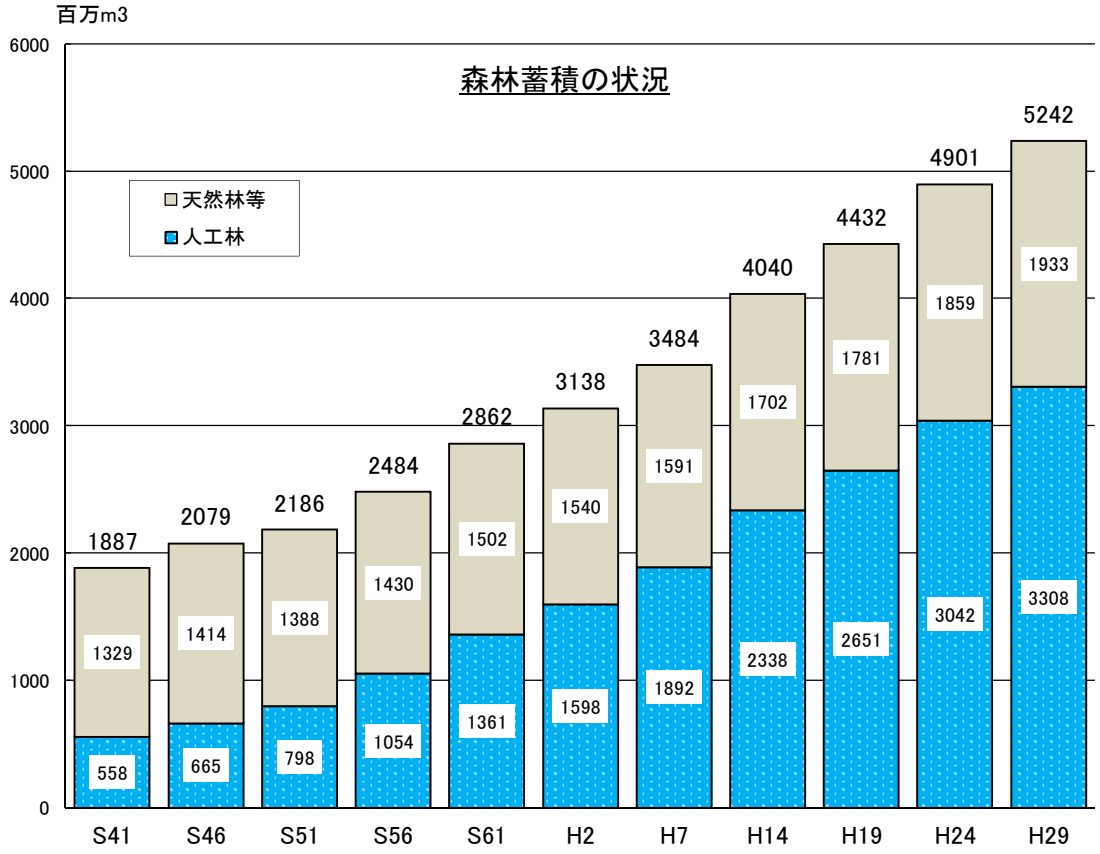
百万m3
森林蓄積の状況
天然林等
人工林
6000
5000
4000
3000
2000
1000
0
1887 2079 2186 2484 2862 3138 3484 4040 4432 4901 5242
1329 1414 1388 1430 1502 1540 1591 1702 1781 1859 1933
558 665 798 1054 1361 1598 1892 2338 2651 3042 3308
S41 S46 S51 S56 S61 H2 H7 H14 H19 H24 H29

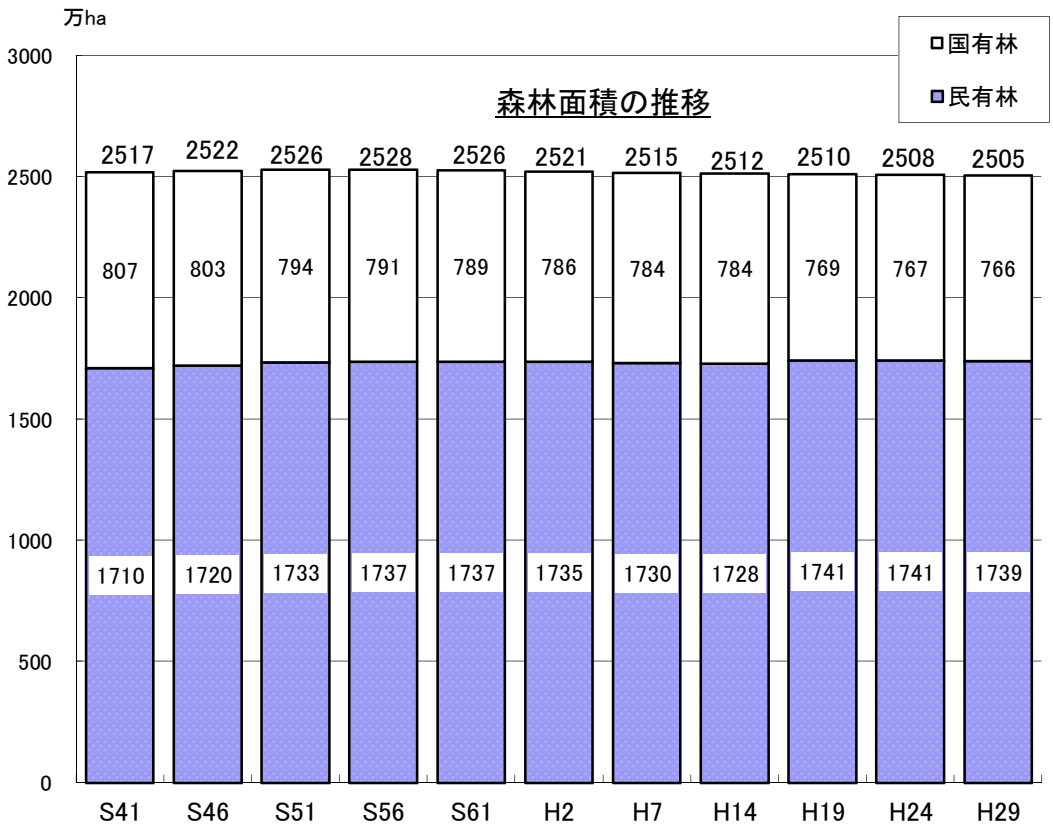
万ha
森林面積の推移
国有林
民有林
3000
2500
2000
1500
1000
500
0
2517
2522
2526
2528
2526
2521
2515
2512
2510
2508
2505
807
803
794
791
789
786
784
784
769
767
766
1710
1720
1733
1737
1737
1735
1730
1728
1741
1741
1739
S41
S46
S51
S56
S61
H2
H7
H14
H19
H24
H29

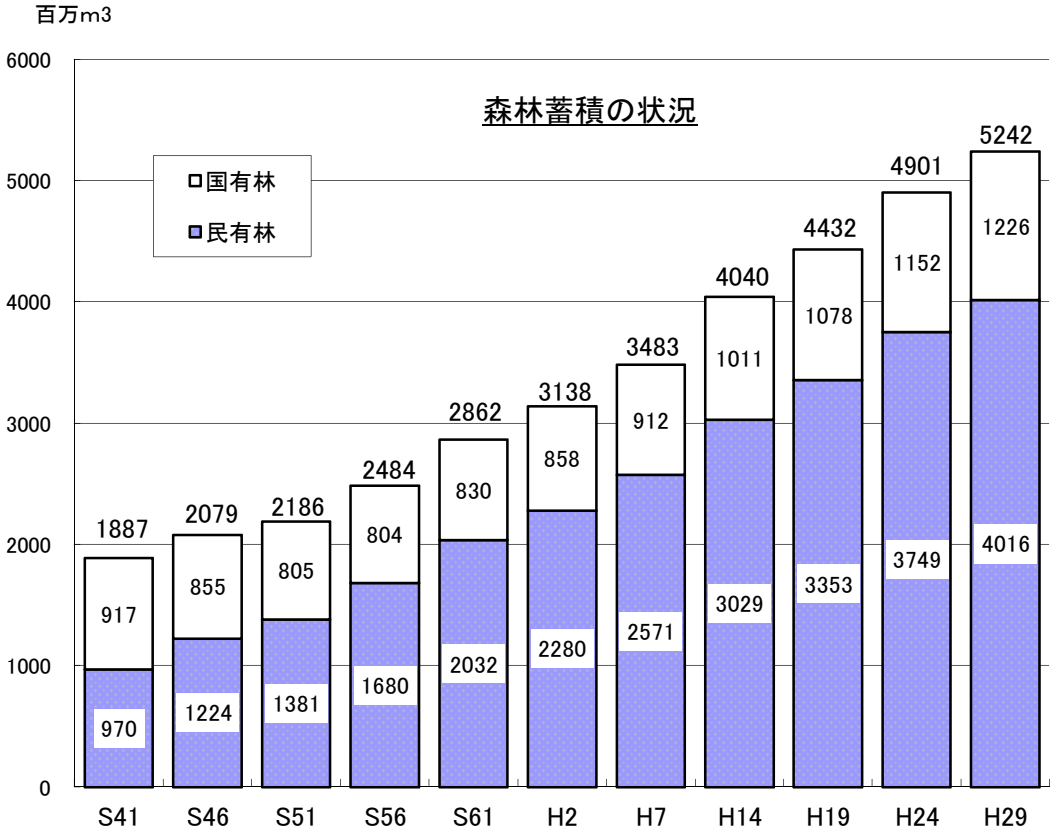
百万m3
森林蓄積の状況
国有林
民有林
6000
5000
4000
3000
2000
1000
0
1887
2079
2186
2484
2862
3138
3483
4040
4432
4901
5242
917
855
805
804
830
858
912
1011
1078
1152
1226
970
1224
1381
1680
2032
2280
2571
3029
3353
3749
4016
S41
S46
S51
S56
S61
H2
H7
H14
H19
H24
H29